### ICR HV250-6 Near-Field Microprobe 2.5 MHz to 6 GHz





#### Short description

The near-field microprobe is used to measure magnetic fields at extremely high resolution and sensitivity. The optimal distance to the object being measured is < 1 mm. The measuring coil is vertically aligned within the probe head.

The probe head is shielded against electric field coupling. A preamplifier is integrated in the probe housing, which is powered by the BT 706 bias tee. Adjustment screws on the housing allow manual alignment of the probe tip to the probe housing.

The probe supports the collision protection function of the Langer scanners, which stops the movement during vertical travel if the device under test is touched.

The housing can also be mounted on commercially available testers.

Attention! The tip is very sensitive to impact due to its construction, therefore we recommend positioning the probe through an automatic positioning system.

#### **Technical parameters**

Frequency range	2.5 MHz 6 GHz
Resolution	110 μm
Internal diameter	250 μm



#### Frequency response

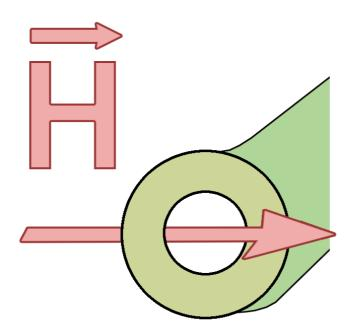
Frequency response ICR HV250-06 @ Stripline width 20 μm, distance 20 μm

-20
-40
-80
0 1000 2000 3000 4000 5000 6000

Frequency [MHz]

### Measuring principles

probe in maximum of field



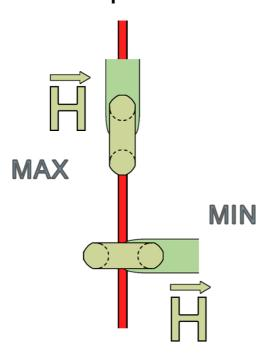
## ICR HV250-6

Near-Field Microprobe 2.5 MHz to 6 GHz



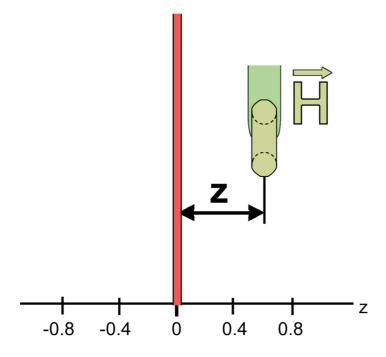
#### Design, view 1

# Stripline



#### Design, view 2

## Stripline



## ICR HV250-6 Near-Field Microprobe 2.5 MHz to 6 GHz



#### Transverse profile

